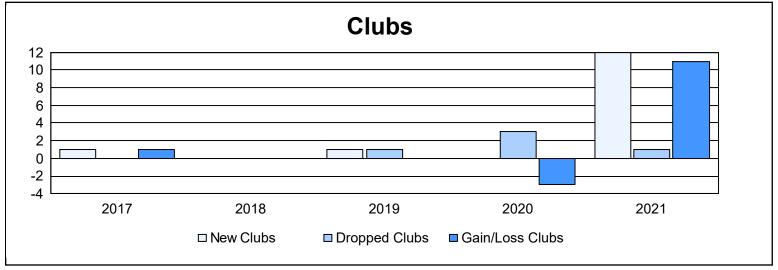
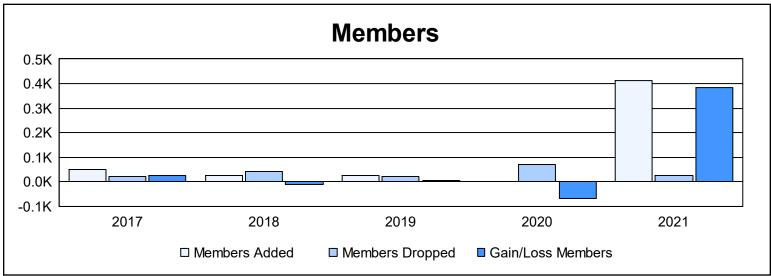
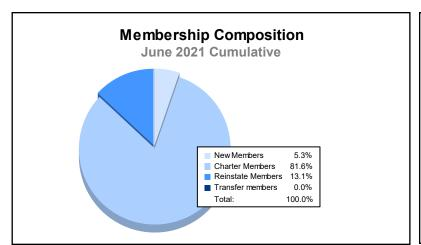
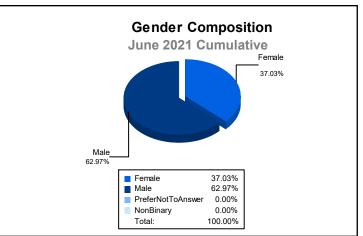
District P As of June 2021 Cumulative

| Year | New Clubs | Dropped Clubs | Gain/ Loss Clubs | New Members | Charter Members | Reinstate Members | Transfer Members | Total Member Added | Total Members Dropped | Gain/ Loss Members |
|-----------|--------------|------------------|------------------------|----------------|--------------------|----------------------|---------------------|--------------------------|-----------------------------|--------------------------|
| 2016-2017 | 1 | 0 | 1 | 11 | 29 | 8 | 0 | 48 | 21 | 27 |
| 2017-2018 | 0 | 0 | 0 | 3 | 22 | 2 | 0 | 27 | 40 | -13 |
| 2018-2019 | 1 | 1 | 0 | 4 | 22 | 0 | 0 | 26 | 22 | 4 |
| 2019-2020 | 0 | 3 | -3 | 0 | 0 | 0 | 0 | 0 | 70 | -70 |
| 2020-2021 | 12 | 1 | 11 | 22 | 336 | 54 | 0 | 412 | 27 | 385 |
| Average | 3 | 1 | 2 | 8 | 82 | 13 | 0 | 103 | 36 | 67 |









MBR0065 Page 2 of 2 5/10/2022 2:55:15AM